

# 1. We are opposites.

#### 1. Listen, sing and enact.

We are opposites, And I'll tell you more! I say after, And you say before. I come in, And you go **out**, We are opposites, Let's give a shout! I look up, And you look down, I like to walk, You run to town. I am small, As **smaller** can be, You are **big**, Much **bigger** than me. I say stop, And you say go, We are opposites, We are opposites, I told you so. It's like I said before, Think on your own, If you want any more. I think it's **hot**, You think it's **cold**, I say it's new, You say it's **old**.

42

2. Read aloud and say faster and faster.

brown, frown dear, near walk, talk, chalk cold, old, gold small, ball, all

**3.** Read aloud the words in the two boxes given below and find the pairs of opposite words.

#### For Example : lost $\times$ found

after	hot	small	before	cold	big
up	new	left	down	old	right
stop	in	here	go	out	there

4. Look and say.

look	town	bigger	think	opposites
give	shout	anymore	smaller	said

#### 5. Circle the word that does not rhyme with the rest.

- (a) more, score, door, dare
- (b) go, so, do, no
- (c) down, town, brown, own
- (d) fun, ran, gun, sun
- (e) game, same, name, come
- (f) bush, brush, rush, crush



# 2. Dough Shapes

**1. Try this and tell the others.** 



#### What you need?


• Flour (1 cup), salt (1 cup), oil (4 teaspoons), water. Seeds or *dal* for decoration.

### What do you do?

- Put the flour, the salt and the oil in a bowl.
- Add half cup of water and mix well with a spoon.
- Add more water if the dough is dry.
- Add more flour if the dough is sticky.
- Mix well.
- Soon your dough will be ready.
- You can knead the dough, you can press the dough.
- You can squeeze the dough, you can roll the dough, and give it any shape you like.
- Shape the dough to make any shape of your choice.

44

- Decorate your dough shapes with onion seeds, mustard seeds, *masoor dal* etc.
- You can use the same dough again and again.



## **Objects made out of dough**

Instructions : (1) Instead of dough clay can be used.

(2) Use different types of dals to decorate the objects.

- 2. Draw / Stick pictures of the shapes you have made and paste them in your 'Word' file. Write the names of the shapes below the picture.
- 3. Which of the shapes you like most that you made? Use it in your own sentence.
  - For example : I like the wheel, I made. We use wheels to run a car.



# 3. A Surprise for Grandma

#### 1. Listen, read and enact.



Sunday is a holiday, Sohan and Sweety are going to visit Grandma and Grandpa.

- "Hello! Grandma."
- "Hello! Grandpa."

Grandma has been busy today. She has cleaned all the rooms, she has wiped all the windows.

"Are you tired, Grandma? Let's give Grandma a rest today. Just sit and have a rest."





"Come on Sohan!

Come on Sweety!"

Grandpa, Sohan and Sweety work in the kitchen. They are busy.

"Come to the kitchen, Grandma. Come and see."

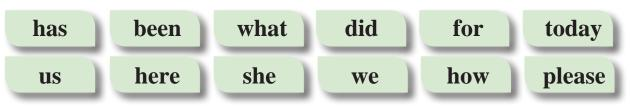


"Oh! Soup, sandwiches and salad, what a treat!" "Grandma, do you like Banana Delight?" "Oh! I love it!" "And now there's a surprise for you! Grandma, open this parcel." "Oh! A mobile phone! What a surprise!

# But ...!"

"Grandma, no buts, now. I know your problem. You don't know how to use this. But don't worry, we will all help you."

## 2. Look and say.



## 3. Answer the following questions.

- (a) Who are going to visit Grandma and Grandpa?
- (b) Who has been busy today?
- (c) Where do Grandpa, Sohan and Sweety work?
- (d) What is the surprise for Grandma?

## 4. Who said the following?

- (a) "Are you tired Grandma?"
- (b) "Come on Sohan! Come on Sweety!"
- (c) "Oh! A mobile phone."
- (d) "But don't worry, we will all help you."

## 5. How can we keep the following clean?

Body	Clothes	Home	School



# 4. Tasty Treat

#### **1.** Try this and tell the others.

Take two slices of bread.
Spread some butter


on the side of each slice.

Spread some chutney on the butter.
Put one slice, butter side down,

over the other slice.

Press a little.
Your sandwich is ready.
You can use sauce, honey, jam,

sugar, cheese - anything
you like in your sandwich.



#### 2. Read and make 'Banana Delight'using the following steps.

You need : Two bananas, milk (1 cup), sugar (4 teaspoons)

What you do : 1. Peel the bananas.

- 2. Mash the bananas in a bowl.
- 3. Add the sugar.
- 4. Pour the milk into the bowl.
- 5. Stir well with a spoon.





# 5. Me, Myself and I

#### 1. Listen, sing and act.



